

medisight

Creating a Pre-Op Assessment



Log In

Open mediSIGHT. Enter Username, Password then click Login.



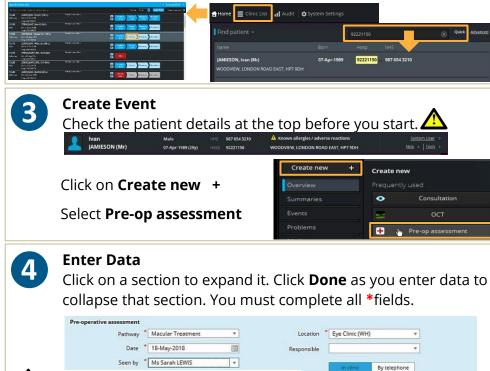
Is data entered for the correct eye?





Find Patient

Click on the **Clinic List** step or type the Hospital/NHS Number in Quick search. Select the search result to open the record.

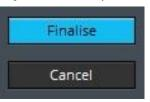




6

Save and Print

Use the **Finalise** button to save and confirm the data. Printouts will be sent to your default printer.



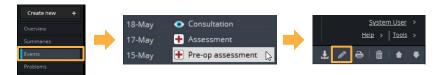
Check Biometry

Go to the **Events** list to check the Biometry data.

ff Home	DUPONT (Mr)	
Create new +		Refres
Pre-op assessment	2018	
	15-May	+ Pre-op assessment
		+ Pre-op assessment
Events	11-May	+ Pre-op assessment
Problems		🛨 Cataract follow-up
Medications	09-May	Pre-op assessment
wiedications		+ Cataract follow-up
Planned events		🕘 Operation
Pathways		👨 Operation
Patient details		Siometry
Practitioners		Consultation

Edit Data

Find the event and use the crayon if you need to edit the data.



Log Out

8

Use your profile drop-down menu to **Log out** when finished.



mediSIGHT - Creating a Pre-Op Assessment V004